# **Society for Ambulatory Anesthesia Guidelines for the Management of Postoperative Nausea and Vomiting**

Tong J. Gan, MD\* Tricia A. Meyer, PharmD, MS+1 Christian C. Apfel, MD, PhD§ Frances Chung, FRCPC Peter J. Davis, MD¶ Ashraf S. Habib, MB, FRCA\* Vallire D. Hooper, MSN, RN, CPAN, FAAN# Anthony L. Kovac, MD\*\* Peter Kranke, MD, PhD, MBA<sup>++</sup> Paul Myles, MD<sup>‡</sup> Beverly K. Philip, MD§§ Gregory Samsa, PhD Daniel I. Sessler, MD¶¶ James Temo, CRNA, MSN, MBA##

Martin R. Tramèr, MD, DPhil\*\*\*

Craig Vander Kolk, MD+++

Mehernoor Watcha, MD<sup>‡‡‡</sup>

**P**ostoperative nausea and vomiting (PONV) is a continuing concern in surgical patients and the management of this problem is still confusing. In the

The present guidelines were compiled by a multidisciplinary international panel of individuals with interest and expertise in postoperative nausea and vomiting (PONV) under the auspices of The Society of Ambulatory Anesthesia. The panel critically evaluated the current medical literature on PONV to provide an evidencebased reference tool for the management of adults and children who are undergoing surgery and are at increased risk for PONV. In brief, these guidelines identify risk factors for PONV in adults and children; recommend approaches for reducing baseline risks for PONV; identify the most effective antiemetic monotherapy and combination therapy regimens for PONV prophylaxis; recommend approaches for treatment of PONV when it occurs; and provide an algorithm for the management of individuals at increased risk for PONV. (Anesth Analg 2007;105:1615-28)

United States, more than 71 million inpatient and outpatient operative procedures are performed each year (1). Untreated, PONV occurs in 20%–30% of the

Accepted for publication September 10, 2007.

Supported by an unrestricted educational grant from the Society for Ambulatory Anesthesia (SAMBA). Baxter (transdermal scopolamine), GSK (ondansetron), Merck (aprepitant), MGI Pharma

From the \*Department of Anesthesiology, Duke University Medical Center, Durham, North Carolina; †Department of Pharmacy, Scott and White Healthcare System, ‡Department of Anesthesiology, TX A&M University, Temple, Texas; §Department of Anesthesia and Perioperative Care, UCSF Medical Center at Mt. Zion, San Francisco, California; ||Department of Anesthesia, University of Toronto, Toronto, Canada; ¶Department of Anesthesia, University of Toronto, Toronto, Canada; ¶Department of Anesthesiology and Pediatrics, University of Pittsburgh School of Medicine, Pittsburgh, Pennsylvania; #School of Nursing, Medical College of Georgia, Augusta, Georgia; \*\*Department of Anesthesiology, University of Kansas Medical Center, Kansas City, Kansas; †+Consultant Anesthesiologist, University of Wuerzburg, Wuerzburg, Germany; ‡‡Department of Anesthesia and Perioperative Medicine, Alfred Hospital, Monash University, Melbourne, Australia; §\$Department of Anesthesiology, Perioperative and Pain Medicine, Brigham and Wom-

en's Hospital, Harvard Medical School, Boston, Massachusetts; IIIDepartment of Biometry and Bioinformatics, Duke University Medical Center, Durham, North Carolina; IIDepartment of OUTCOMES RE-SEARCH, The Cleveland Clinic, Cleveland, Ohio; ##Duke University Nurse Anesthetist Program, Durham, North Carolina; \*\*\*Division of Anesthesiology, Geneva University Hospitals, and Faculty of Medicine, Geneva, Switzerland; +++Department of Surgery, Division of Plastic Surgery, Johns Hopkins University School of Medicine, Baltimore, Maryland; and ‡‡‡Department of Anesthesiology, Texas Children's Hospital, Houston, Texas.

general surgical population and in up to 70%–80% of high-risk surgical patients (2–4). The adverse effects of PONV range from patient-related distress to postoperative morbidity. PONV associated with ambulatory surgery increases health care costs due to hospital admission and accounts for 0.1%–0.2% of these unanticipated admissions, which is significant in the United States where more than 31 million patients undergo ambulatory surgery each year (1,5–7).

The present guidelines were developed under the auspices of the Society of Ambulatory Anesthesia (SAMBA). The panel reviewed new literature since a previous consensus guideline on PONV was published in 2003 (8). A Medline search revealed that an additional 250 comparative antiemetic trials were published since February 2002, when the medical literature was last reviewed. These guidelines provide up-to-date information to practicing physicians and other health care providers about strategies to prevent and treat PONV.

# **Establishment of Expert Guidelines**

To produce the SAMBA guidelines for the management of PONV, an unrestricted educational grant was provided by Baxter (transdermal scopolamine), GSK (ondansetron), Merck (aprepitant), MGI Pharma (palonosetron) and Roche, Inc. (granisetron). The primary author was requested to form a multidisciplinary international panel of individuals (anesthesiologists, surgeon, pharmacist, nurse anesthetist, perianesthesia nurse, and a biostatistician). Members from the first PONV consensus panel (8) were contacted. Additional experts were sought from Europe, Australasia, and from other health care disciplines. The panel selections were based on significant expertise in this area of research and representation in professional societies with an interest in the management of PONV. Sponsoring pharmaceutical companies did not play any role in the selection of the panel or topics. Panel members were asked to review the medical literature on PONV (from November 2005). Members, working in pairs, undertook a topic to research and presented the evidence-based data to the group, who discussed the evidence and reached consensus on its inclusion in the guidelines. When full agreement could not be obtained, the majority view was presented and the lack of full agreement was stated. Members of SAMBA also had an opportunity to review and comment on the consensus statements prior to publication. A draft of the consensus guidelines was presented to an audience at the 2006 SAMBA midyear meeting and was subsequently posted on the website for 4 wk from November 1 to November 29, 2006, for

(palonosetron) and Roche, Inc. (granisetron), have previously provided unrestricted educational grants.

Address correspondence and reprint requests to Tong J. Gan, MD, Professor of Anesthesiology, Duke University Medical Center, Durham, NC 27710. Address e-mail to: gan00001@mc.duke.edu.

Copyright © 2007 International Anesthesia Research Society D0I: 10.1213/01.ane.0000295230.55439.f4

SAMBA member comments. The members' comments were sent by e-mail to the Chair of the SAMBA Scientific Committee, who anonymized them and sent them to the guidelines panel for review and discussion. A consensus was reached on each item submitted to either incorporate it in the guidelines or reject it based on the presence of adequate published data.

# **Goals of Guidelines**

The panel defined the following goals for the guidelines: 1) Identify the primary risk factors for PONV in adults and postoperative vomiting (POV) in children; 2) Establish factors that reduce the baseline risks for PONV; 3) Determine the most effective antiemetic monotherapies and combination therapy regimens for PONV/POV prophylaxis, including pharmacologic and nonpharmacologic approaches; 4) Ascertain the optimal approach to treatment of PONV with or without PONV prophylaxis; 5) Determine the optimal dosing and timing of antiemetic prophylaxis; 6) Evaluate the cost-effectiveness (C/E) of various PONV management strategies using incremental C/E ratio (cost of treatment A - cost of treatment B)/(success of treatment A – success of treatment B); 7) Create an algorithm to identify individuals at increased risk for PONV and to suggest effective treatment strategies.

# Strength of Evidence

A variety of grading systems has been proposed to document the strength of evidence of randomized and observational studies supporting a treatment. The panel decided not to grade the included literature but to base its recommendations exclusively on valid studies with a minimal risk of bias. Thus, recommendations were made only if they were supported by randomized trials and systematic reviews of randomized trials that documented efficacy and harm of antiemetic interventions, and by nonrandomized studies that used logistic regression to identify risk factors of PONV.

# Guideline 1: Identify Patients' Risk for PONV

Risk factors for PONV in adults are shown in Table 1 and Figure 1.

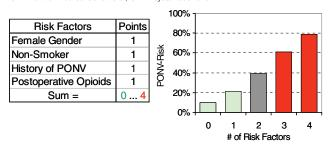
Risk factors for POV in children are shown in Figure 2.

Estimating an individual's risk for PONV can indicate who will most likely benefit from prophylactic antiemetic therapy. In adults, only a few baseline risk factors occur with enough consistency to be considered independent predictors for PONV (3,9–12,21–31). Female gender, nonsmoking, and the history of PONV or motion sickness are among the most important and prevalent patient-specific predictors. Some studies also reported migraine, young age, anxiety, and patients with a low ASA risk classification as independent predictors for PONV, although the strength of these factors varies from study to study (12,32). Anesthesia-related independent predictors are general anesthesia with volatile anesthetics, nitrous oxide, and

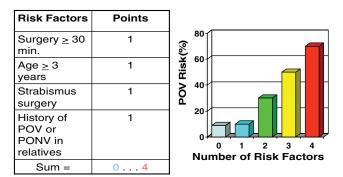
 
 Table 1. Risk Factors for Postoperative Nausea and Vomiting (PONV) in Adults

Patient-specific risk factors (3,9,10–14) The most important being:
Female gender (RCT) Nonsmoking status (RCT)
History of PONV/motion sickness (RCT) Anesthetic risk factors (3,12–20)
The most important being: Use of volatile anesthetics (RCT) Nitrous oxide systematic review (SR)
Use of intraoperative (SR) and postoperative opioids (RCT)
Surgical risk factors (11,12,14) Duration of surgery (each 30-min increase in duration increases PONV risk by 60%, so that a baseline risk of 10% is increased by 16% after 30 min) (Prospective observational study) Type of surgery (laparoscopy, laparotomy, breast,
strabismus, plastic surgery, maxillofacial, gynecological, abdominal, neurologic, ophthalmologic, urologic) (Prospective observationa study)

RCT = randomized controlled trial: SR = systematic review.



**Figure 1.** Simplified risk score for PONV in adults (3). Simplified risk score from Apfel et al. (3) to predict the patients risk for PONV. When 0, 1, 2, 3, or 4 of the depicted independent predictors are present, the corresponding risk for PONV is approximately 10%, 20%, 40%, 60%, or 80%.



**Figure 2.** Simplified risk score for POV in children (39). Simplified risk score from Eberhart et al. (39) to predict the risk for POV in children. When 0, 1, 2, 3, or 4 of the depicted independent predictors are present, the corresponding risk for PONV is approximately 10%, 10%, 30%, 55%, or 70%.

the use of postoperative opioids. The emetogenic effect of the inhaled anesthetics and opioids appears to be dose related (13,15). Longer procedures under general volatile anesthetic with concomitantly longer exposure to the volatile anesthetics and increased postoperative opioid consumption are associated with an increased incidence of PONV (4,11).

It is appreciated that some types of surgery are associated with a higher incidence of PONV than others. However, no agreement could be reached about whether the association between type of surgery and increased PONV risk is causal. Numerous studies suggest that the higher incidences are due to other independent risk factors associated with the type of surgery (3,10,14,22,26,27,32), while other analyses suggest that certain types of surgery are independent risk factors (4,9,11,12,23,28,30) (Table 1).

Many factors commonly believed to augment risk are not actually independent factors. These include obesity, anxiety, antagonizing neuromuscular blockade (10,22,26,30,32–35). However, no single patient- or anesthetic-related risk factor is sufficiently sensitive or specific enough to provide a useful risk assessment for PONV. Several risk models have therefore been developed (30). The simplified models of Apfel et al. and Koivuranta et al. have shown some usefulness for the prediction of the PONV baseline risk in a variety of situations (Fig. 1) (10,24,27,28). It is important to note that no risk model can accurately predict the likelihood of an individual having PONV; risk models only allow clinicians to estimate the risk for PONV among patient groups (32).

In children, a number of papers have been published citing a variety of risk factors associated with POV (36–38). However, evidence is lacking to support these associations. More recently, Eberhart et al. (39) published a study of a large series of pediatric patients in which a multivariable analysis was applied to identify POV risk factors in children. Four independent predictors of POV were identified, including duration of surgery  $\geq$ 30 min, age  $\geq$ 3 yr, strabismus surgery, and a positive history of POV in the patient, parent or sibling (Fig. 2). They demonstrated that the risk for POV was 9%, 10%, 30%, 55%, and 70% when 0, 1, 2, 3, or 4 of those independent predictors were present.

Use of prophylactic antiemetics should be based on valid assessment of the patient's risk for POV or PONV. In other words, antiemetic prophylaxis should be used only when the patient's individual risk is sufficiently high. This can be estimated by multiplying the expected incidence (baseline risk) by the relative risk reduction resulting from prophylaxis. This approach produces a clinically meaningful decrease in the risk of PONV (2,40). However, more liberal prophylaxis is appropriate for patients in whom vomiting poses a particular medical risk, including those with wired jaws, increased intracranial pressure, gastric or esophageal surgery, and when the anesthesia care provider determines the need or the patient has a strong preference to avoid PONV.

## **Guideline 2: Reduce Baseline Risk Factors for PONV**

Approaches for decreasing baseline risk factors are presented in Table 2.

#### Table 2. Strategies to Reduce Baseline Risk

Avoidance of general anesthesia by the use of regional anesthesia (11,16) (randomized, controlled trial, RCT)
Use of propofol for induction and maintenance of
anestĥesia (4,14,41,42) (RCT/systematic review, SR)
Avoidance of nitrous oxide (3,4,43,44) (RCT/SR) Avoidance of volatile anesthetics (15,28) (RCT)
Minimization of intraoperative (SR) and postoperative
opioids (3,13,15,17,18,20,28,43) (RCT/SR)
Minimization of neostigmine (19,45) (SR)
Adequate hydration (46) (RCT)

#### Discussion

Reducing baseline risk factors can significantly decrease the incidence of PONV. Use of regional anesthesia is associated with a lower incidence of PONV than general anesthesia in both children and adults (11,16). Sinclair et al. (11) found the risk for PONV is nine times less among patients receiving regional anesthesia than those receiving general anesthesia. When general anesthesia is required, use of propofol for induction and maintenance of anesthesia decreases the incidence of early PONV (occurring within the first 6 h; number-needed-to-treat [NNT] = 5) (47). The IMPACT study evaluated several strategies to reduce PONV in 5199 high risk patients (4). The study reported a 59% incidence of PONV in patients treated with a volatile anesthetic or nitrous oxide. Use of propofol reduced PONV risk by 19%. Avoiding nitrous oxide reduced PONV risk by 12%. The combination of propofol and air/oxygen (total IV anesthesia) had additive effects, reducing PONV risk by approximately 25% (4). These findings are supported by two meta-analyses demonstrating that avoiding nitrous oxide reduces PONV risk (43,44) and a randomized, placebo-controlled trial showing that volatile anesthetics are the primary cause of early PONV (0-2 h), but that they do not have an impact on delayed PONV (2–24 h) (15). However, nitrous oxide has little impact when the incidence of PONV is low (44). Baseline risk for PONV can also be reduced by minimizing intraoperative and postoperative opioids (3,13,15,17,18,28,43,48). To achieve satisfactory analgesia without opioids, alternate modalities of pain management may be used. Randomized controlled trials and meta-analyses show that perioperative nonsteroidal antiinflammatory drugs and cyclooxygenase-2 inhibitors (49–51), and, less so, intraoperative ketamine (52), may have a morphine-sparing effect in the postoperative period. Theoretically, this decrease in opioid consumption could lead to a decrease in the incidence of opioid-related nausea and vomiting. Reducing the dose or avoiding neostigmine has been studied as a means for reducing baseline risk for PONV. Metaanalyses demonstrate that high-dose neostigmine (>2.5 mg) is associated with increased PONV and that reducing the dose can decrease PONV risk (19,45). However, the clinical importance of neostigmine's effects on PONV has been questioned (35).

Systematic reviews of randomized controlled trials show that supplemental oxygen has no effect on nausea or overall vomiting, although it may reduce the risk of early vomiting (53,54). As a result, supplemental oxygen is not recommended in these guidelines.

# Guideline 3: Administer PONV Prophylaxis Using One to Two Interventions in Adults at Moderate Risk for PONV

Prophylactic doses and timing for administration of antiemetics in adults are shown in Table 3.

A treatment algorithm is presented in Figure 3.

#### Discussion

The recommended first- and second-line pharmacologic antiemetics for PONV prophylaxis in adults include the 5-hydroxytryptamine (5-HT3) receptor antagonists (ondansetron, dolasetron, granisetron, and tropisetron), steroid (dexamethasone), phenothiazines (promethazine and prochlorperazine), (ephedrine), butyrophenones phenylethylamine (droperidol, haloperidol), antihistamine (dimenhydrinate), and anticholinergic (transdermal scopolamine). These antiemetics are recommended for patients at moderate to severe risk for PONV. While PONV prevention is recommended in a subset of patients, current evidence does not support giving prophylactic antiemetics to all patients who undergo surgical procedures. However, with more inexpensive generics becoming available, properly conducted C/E studies need to be done to support more universal use of prophylactic antiemetics (see section on C/E). In the IMPACT trial, ondansetron 4 mg, droperidol 1.25 mg, and dexamethasone 4 mg were equally effective and each independently reduced PONV risk by approximately 25% (4). The recommended doses and timing of these drugs follow. (It should be noted that the recommendations given are evidence-based and that not all the drugs have a Food and Drug Administration [FDA] indication for PONV).

#### 5-HT<sub>3</sub> Receptor Antagonists

The 5-HT<sub>3</sub> receptor antagonists, ondansetron, dolasetron, granisetron, and tropisetron, are most effective in the prophylaxis of PONV when given at the end of surgery (67–70). However, some data on dolasetron administration suggest timing may have little effect on efficacy (80). Most of the research available about the 5-HT<sub>3</sub> receptor antagonists involves ondansetron, which has greater antivomiting than antinausea effects (81). The recommended prophylactic dose of ondansetron is 4 mg, which has a NNT of approximately 6 for the prevention of vomiting (0-24 h) and a NNT of approximately 7 for the prevention of nausea (81). The recommended prophylactic dose of dolasetron is 12.5 mg (61). A meta-analysis of placebocontrolled studies provides support for the efficacy of dolasetron for preventing PONV (82). Granisetron, 0.35 to 1.5 mg IV (5–20  $\mu$ g/kg), is effective for PONV

Drugs	Dose	Evidence	Timing	Evidence
Dexamethasone	4–5 mg IV 1 mg/kg IV	SR (55–57) SR (58) RCT (59,60)	At induction	RCT (57)
Dimenhydrinate Dolasetron	12.5 mg IV	RCT (61)	End of surgery; timing may not affect efficacy	RCT (61)
Droperidol <sup>a</sup>	0.625–1.25 mg IV	RCT (62,63)	End of surgery	SR (64)
Ephedrine	0.5 mg/kg IM	RCT (65,66)	End of surgery	RCT (65,66)
Granisetron Haloperidol	0.35–1.5 mg IV 0.5–2 mg IM/IV	RCT (67–71) SR (72)	End of surgery	RCT (68–70)
Prochlorperazine	5–10 mg IM/IV	RCT (73)	End of surgery	RCT (73)
Promethazine <sup>b</sup>	6.25–25 mg IV	RCT (74,75)	At induction	RCT (74,75)
Ondansetron	4 mg IV	RCT (76)	End of surgery	SR (67)
Scopolamine	Transdermal patch	SR (77,78)	Prior evening or 4 h before surgery	RCT (78)
Tropisetron	2 mg IV	RCT (79)	End of surgery	Expert opinion

Note: These recommendations are evidence-based and not all the drugs have a FDA indication for PONV.

Drugs are listed alphabetically.

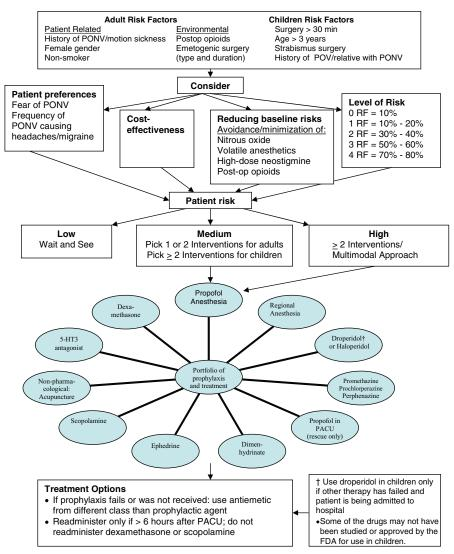
 $^{\rm a}$  See Food and Drug Administration (FDA) "black box" warning.

<sup>b</sup> FDA Alert: Should not be used in children less than 2 years old.

RCT = randomized, controlled trial; SR = systematic review.

Figure 3. Algorithm for management of postoperative nausea and vomiting

(PONV).



prophylaxis, although a systematic review shows that some of the data on granisetron may be less reliable than others (61,68–70,80–83). Tropisetron, 2 mg IV, shows significant efficacy for reducing risk for nausea and vomiting and is recommended for PONV prophylaxis (79,84). The 5-HT<sub>3</sub> antagonists have a favorable side effect profile and are considered equally safe. The number-needed-to-harm (NNH) with a single dose of ondansetron is 36 for headache, 31 for elevated liver enzymes, and 23 for constipation (81). All the 5-HT<sub>3</sub> antagonists have been found equally antiemetic for the treatment of established PONV (85).

# Dexamethasone

The corticosteroid, dexamethasone, effectively prevents nausea and vomiting (55,56). It is recommended at a prophylactic dose of 4–5 mg IV (depending on the dosage formulation in different countries) for patients at increased risk for PONV. For PONV prophylaxis, the efficacy of dexamethasone 4 mg IV seems to be similar to that of ondansetron 4 mg IV and droperidol 1.25 mg IV (4). The recommended timing for administration is at induction of anesthesia rather than at the end of surgery (57). Adverse events have not been noted after a single bolus dose of dexamethasone (55).

# **Butyrophenones**

Prophylactic doses of droperidol, 0.625-1.25 mg IV, are effective for the prevention of PONV (62,63). The efficacy of droperidol is equivalent to that of ondansetron for PONV prophylaxis, with an NNT of approximately 5 for prevention of nausea and vomiting (0-24 h) (2,4). Droperidol is most effective when administered at the end of surgery (64). It also effectively reduces the risk for opioid-induced nausea and vomiting, with a NNT of approximately 3, when given concomitantly with patient-controlled analgesia (PCA) (86,87). Many physicians have stopped using droperidol due to the FDA "black box" restrictions on its use. However, the droperidol doses used for the management of PONV are extremely low, and at these dosing levels droperidol is unlikely to be associated with significant cardiovascular events (88-90). The panel expressed considerable concern about the quality and quantity of evidence and the validity of the FDA conclusion. If it were not for the black-box warning, droperidol would have been the panel's overwhelming first choice for PONV prophylaxis.

Haloperidol, which has antiemetic properties when used in low doses, has been investigated as an alternative to droperidol (72,91). A meta-analysis of published and unpublished randomized trials suggests that at doses much lower than those used to treat psychiatric disorders, 0.5–2 mg IM or IV, haloperidol effectively reduces PONV risk with a NNT of between 4 and 6 (72). At these doses, sedation did not occur, and cardiac arrhythmias were not reported. Of 806 patients exposed to haloperidol, 1 (0.1%) had extrapyramidal symptoms with 4 mg. There are no reports in the medical literature about optimal timing of haloperidol administration. Haloperidol carries a risk of QTc prolongation in its label and thus it is not recommended as first-line therapy. However, it can be considered as an alternative to droperidol if the black box warning precludes use of that drug.

# Dimenhydrinate

Dimenhydrinate is an antihistamine with antiemetic effects. Data from placebo-controlled trials suggest that its degree of antiemetic efficacy may be similar to the 5-HT<sub>3</sub> receptor antagonists, dexamethasone, and droperidol (58). The recommended dose is 1 mg/kg IV (58–60). However, not enough data are available to establish the optimal timing and dose response for dimenhydrinate administration or its side effect profile. Direct comparisons with other antiemetic drugs are lacking.

# **Transdermal Scopolamine**

A systematic review of transdermal scopolamine shows that it is useful as an adjunct to other antiemetic therapies (77). The patch effectively prevents nausea and vomiting postoperatively (NNT = 6). It is applied the evening before surgery or 4 h before the end of anesthesia due to its 2–4 h onset of effect, which may be problematic in some centers (78). Adverse events associated with transdermal scopolamine are generally mild; the most common being visual disturbances (NNH = 5.6), dry mouth (NNH = 13), and dizziness (NNH = 50) (77). Transdermal scopolamine has been found useful for control of nausea in the setting of PCA (92,93).

# **Combination Therapy**

Adults at moderate risk for PONV should receive combination therapy with one or more prophylactic drugs from different classes. In general, combination therapy has superior efficacy compared with monotherapy for PONV prophylaxis (94,95). Drugs with different mechanisms of action should be used in combination to optimize efficacy. The 5-HT<sub>3</sub> antagonists, which have better antivomiting than antinausea efficacy (yet are associated with headache), can be used in combination with droperidol, which has greater antinausea efficacy and a protective effect against headache (96). The 5-HT<sub>3</sub> antagonists can also be effectively combined with dexamethasone (55). One study found no difference in efficacy for preventing PONV when low-dose granisetron (0.1 mg) in combination with dexamethasone 8 mg was compared with ondansetron 4 mg plus dexamethasone 8 mg (97). In a single study, the combination of a 5-HT<sub>3</sub> antagonist and promethazine significantly reduced both the frequency and severity of nausea and vomiting (74). Optimal antiemetic dosing with combination therapy needs to be established. Combination therapy regimens using ondansetron with either droperidol or dexamethasone are the most widely studied. It has been suggested that, with combination therapy, dexamethasone doses should not exceed 10 mg IV and that droperidol doses should not exceed 1 mg IV (96). When used in combination with another drug, ondansetron doses in adults typically should not exceed 4 mg, and can be much lower (96).

#### Lack or Limited Evidence of Effect

Some therapies have proven ineffective for PONV prophylaxis. These include metoclopramide when used in standard clinical doses (10 mg IV), ginger root, and cannabinoids (nabilone, tetra-hydrocannabinol) which, although promising in the control of chemotherapyinduced sickness, are not effective in PONV (98-102). In two randomized trials, the phenothiazines, promethazine, 12.5-25 mg IV, administered at the induction of surgery, and prochlorperazine, 5–10 mg IV, given at the end of surgery were shown to have some antiemetic efficacy (73,74). Similarly, it was suggested that the phenylethylamine, ephedrine, 0.5 mg/kg IM, may have an antiemetic effect when administered at the end of surgery (65,66). Due to a paucity of data, evidence is not as strong as for the other, well documented antiemetic drugs; therefore, further research is warranted before these drugs can be recommended as first-line therapy. There is inadequate evidence to suggest that hypnosis is a promising modality for PONV prophylaxis.

#### Nonpharmacologic Prophylaxis

A meta-analysis of nonpharmacologic PONV prophylaxis demonstrated antiemetic efficacy with acupuncture, transcutaneous electrical nerve stimulation, acupoint stimulation, and acupressure (NNT [ $\leq 6$  h after surgery]  $\approx$  5) (103). A systematic review of 26 trials by Lee and Done (104) showed that stimulation of the P6 acupuncture point reduced the incidence of nausea, vomiting, and need for rescue medication. In a randomized, controlled trial, P6 electro-acupoint stimulation led to a complete response rate as high as that of ondansetron when compared with controls (P = 0.006) (105). P6 stimulation was particularly effective at reducing the incidence and severity of nausea (19%) compared with ondansetron (40%) and placebo (79%). Stimulation of Korean hand acupoints proved effective in preventing PONV as well, reducing the incidence of postoperative vomiting in two randomized controlled trials by approximately half (106, 107).

#### **Cost Effectiveness**

The C/E of therapy is one of the primary considerations in determining whether to use PONV prophylaxis. However studies assessing C/E of PONV interventions have several drawbacks; they use variable methodologies, they are often too small to be reliable, and many are not specifically designed for that purpose. This panel recommends that future C/E studies be conducted according to established guidelines (108–111). Such guidelines address components of the numerator and denominator of a C/E ratio. The numerator should measure resource use and the denominator should provide a value of health consequences.

Willingness to pay is a recommended measure in cost benefit analyses. Gan et al. determined that patients are willing to pay approximately \$100 to prevent experiencing PONV and Diez found parents are willing to spend approximately \$80 to prevent POV in their children (112,113). Reducing baseline risk can be a cost-effective strategy. For example, it is more cost-effective to use a propofol/isoflurane regimen, which is associated with the lowest cost per episode of PONV avoided, than either propofol/sevoflurane or sevoflurane/sevoflurane (114). C/E assessments for PONV prophylaxis are more difficult and depend on the specific model and assumptions chosen. It is estimated that each episode of emesis delays discharge from the postanesthesia care unit (PACU) by approximately 20 min (115). However, in a retrospective study of patients who underwent ambulatory surgery, Dexter and Tinker (116) demonstrated that if PONV could have been eliminated in patients who suffered this complication, the length of PACU stay for all patients would only have been reduced by <5%. Hill et al. (117) found prophylaxis in high-risk patients was more cost-effective than placebo due to increased costs associated with nausea and vomiting. The additional costs associated with PONV in placebo patients were up to 100 times higher compared with prophylaxis with a generic antiemetic and the cost of treating vomiting was three times more than the cost of treating nausea. Similarly, a study evaluating dolasetron, droperidol, or no prophylaxis in high-risk patients found that prophylaxis with either of the two antiemetics was more cost-effective than no prophylaxis and subsequent rescue therapy (118). On the other hand, in a study that did not assess C/E but evaluated factors affecting cost, there was no difference in the time to discharge, rate of unanticipated admission, or time to return to normal activity between the prophylaxis and treatment groups in an ambulatory setting, apart from the highest risk group (female patients with a history of motion sickness or PONV who were undergoing highly emetogenic procedures) who reported high patient satisfaction when prophylaxis was given (119). It has been suggested that PONV prophylaxis is cost-effective with the older, less expensive drugs when patients have a 10% or more risk of emesis (120). In another model, treatment of PONV with ondansetron was more costeffective than prevention in both a low (30%) and a high (60%) risk setting (121). This was due to the high success rate of treating established PONV, even with low doses of ondansetron (1 mg). When using a willingness-to-pay rate of \$100 per case avoided, PONV prophylaxis proved cost-effective in groups with a 40% risk of PONV. Lower drug acquisition costs support PONV prophylaxis in patient groups at a lower risk for PONV (122). The decision about whether or not to use PONV prophylaxis, or to treat patients with established symptoms, not only depends on the efficacy of the drug but also on the baseline risk for PONV, adverse effects of the antiemetics, and drug acquisition costs, which will vary from one setting to another. For instance, anesthesiologists may be more likely to administer prophylaxis with an inexpensive

 Table 4.
 Pharmacologic Combination Therapy for Adults and Children

Adults
Droperidol + dexamethasone (4)
5-HT <sub>3</sub> receptor antagonist + dexamethasone $(4,55,95,97,130,131)$
5-HT <sub>3</sub> receptor antagonist + droperidol (4,64,95,130,131) 5-HT <sub>3</sub> receptor antagonist + dexamethasone + droperidol (4)
Combinations in children Ondansetron, 0.05 mg/kg, + dexamethasone, 0.015 mg/ kg (132,133)
Ondansetron, 0.1 mg/kg, + droperidol, 0.015 mg/kg (134)
Tropisetron, 0.1 mg/kg, + dexamethasone, 0.5 mg/kg (135)
See Table 5 for maximum doses for children.

generic antiemetic even if the baseline risk is low and, consequently, many patients must be treated prophylactically for one to benefit.

## **Novel Therapies**

Preliminary data on novel therapies for PONV prophylaxis and treatment show promising results with opioid antagonists and neurokinin-1 (NK<sub>1</sub>) receptor antagonists, suggesting that confirmatory studies are warranted. Low-dose naloxone, 0.25  $\mu$ g  $\cdot$  kg<sup>-1</sup>  $\cdot$  h<sup>-1</sup>, reduced nausea and vomiting and decreased the need for rescue medication compared with placebo in adult patients (123), and significantly reduced opioid-related side effects including nausea in children and adolescents (124). Another opioid antagonist, nalmefene, proved effective in reducing opioid-induced nausea, vomiting, and need for rescue medication in patients receiving PCA (125). Alvimopan, 6 mg, an opioid antagonist that does not cross the blood-brain barrier effectively reduced nausea and vomiting in patients undergoing abdominal surgery compared with placebo (126). An alternative therapy, the NK<sub>1</sub> receptor antagonist, CP-122,721, significantly reduced emesis over a 24-h period, both alone and in combination with ondansetron, compared with ondansetron alone (127). Another  $NK_1$ receptor antagonist, GR205171, significantly controlled emesis (P < 0.01) and reduced nausea in established PONV compared with placebo (128). The NK<sub>1</sub> antagonist, aprepitant 40 mg PO, was equivalent to ondansetron 4 mg IV in the incidence of nausea and reducing the need for rescue in the initial 24 h postoperatively, but was significantly better than ondansetron for preventing vomiting in the 24 and 48 h after surgery (P < 0.001) (129).

# Guideline 4: Administer Prophylactic Therapy with Combination (≥2) Interventions/Multimodal Therapy in Patients at High Risk for PONV

Recommended combination therapy is shown in Table 4.

A treatment algorithm is presented in Figure 3.

# Discussion

Patients who are at high risk for PONV should receive prophylaxis with combination therapy or a multimodal approach that includes two or more interventions. Regional anesthesia should be considered for patients at high risk for PONV. If general anesthesia is used, baseline risk factors should be reduced when possible. Nonpharmacologic therapies should be considered as adjuncts to pharmacologic therapy. Antiemetics recommended for prophylaxis in adults and children are shown in Tables 3 and 5. When used in combination, drugs from different classes should be selected to optimize their effects.

For PONV prophylaxis, the efficacy of dexamethasone 4 mg IV, ondansetron 4 mg IV, and droperidol 1.25 mg IV appear to be similar (4). Systematic reviews addressing specific therapeutic combinations have shown the combination of a 5-HT<sub>3</sub> receptor antagonist and either dexamethasone or droperidol is more effective than monotherapy with any of the drugs (4,55,95,130,131). Similarly, droperidol combined with dexamethasone is more effective than either drug alone (4). When the different combinations were compared, no differences were found between 5-HT<sub>3</sub> receptor antagonist plus droperidol; 5-HT<sub>3</sub> receptor antagonist plus dexamethasone; and droperidol plus dexamethasone (4,130). Combinations involving metoclopramide were not found to reduce PONV to a greater extent than monotherapy (94,136,137).

A multimodal approach to minimize PONV combines nonpharmacologic and pharmacologic prophylaxis as well as interventions that reduce baseline risk (46,88). Scuderi et al. (46) tested the efficacy of a multimodal approach to reducing PONV. Their multimodal approach consisted of preoperative anxiolysis and aggressive hydration; oxygen; prophylactic antiemetics (droperidol and dexamethasone at induction and ondansetron at end of surgery); total IV anesthesia with propofol and remifentanil; and ketorolac. No nitrous oxide or neuromuscular blockade was used. Patients who received multimodal therapy had a 98% complete response rate compared with a 76% response rate among patients receiving antiemetic monotherapy and a 59% response rate among those receiving routine anesthetic plus saline placebo.

# Guideline 5: Administer Prophylactic Antiemetic Therapy to Children at Increased Risk for POV; as in Adults, Use of Combination Therapy Is Most Effective

The prophylactic antiemetic doses recommended for children at risk for POV are shown in Table 5.

Recommended combination therapy is shown in Table 4.

# Discussion

In children, the POV rate can be twice as high as in adults, which suggests a greater need for POV prophylaxis in this population (145). The prophylactic antiemetics recommended for children are shown in

 Table 5.
 Antiemetic Doses for Prophylaxis of Postoperative Vomiting (POV) in Children

Drug	Dose	Evidence
Dexamethasone	150 $\mu$ g/kg up to 5 mg	SR (55,138,139)
Dimenhydrinate		SR (58,140)
Dolasetron	$350 \ \mu g/kg \ up to 12.5 \ mg$	RCT (141,142)
Droperidol <sup>a</sup>	$10-15 \mu g/kg up to$	SR (64)
•	1.25 mg	
Granisetron	40 $\mu$ g/kg up to 0.6 mg	RCT (71)
Ondansetron <sup>b</sup>	50–100 $\mu$ g/kg up to	SR (81,146)
	4 mg	
Perphenazine <sup>c</sup>	70 $\mu$ g/kg up to 5 mg	RCT (143,144)
Tropisetron	0.1  mg/kg up to 2 mg	SR (84)

Note: These recommendations are evidence-based and not all the drugs have an FDA indication for postoperative nausea and vomiting (PONV).

Drugs are listed alphabetically.

 $^a$  See Food and Drug Administration (FDA) "black box" warning. Recommended doses 10 to 15  $\,\mu\text{g/kg}.$ 

<sup>b</sup> Approved for POV in pediatric patients aged one month and older.

 $^{\rm c}\,\rm IV$  formulation of perphenazine is no longer available in the United States, only oral formulation.

 $\mathsf{RCT}$  = randomized, controlled trial;  $\mathsf{SR}$  = systematic review.

Table 5. Children who are at moderate or high risk for POV should receive combination therapy with two or three prophylactic drugs from different classes.

Ondansetron has been studied extensively for POV prophylaxis in children and has recently been approved for use in children as young as one-month-of-age (76,146). It is recommended at a dose range of 50–100  $\mu$ g/kg (76). Compared with placebo, the NNT to prevent early (0–6 h) and late (0–24 h) vomiting is between 2 and 3 (76). Ondansetron is the only 5-HT<sub>3</sub> antagonist that has been approved for a pediatric (age <2) indication. Dolasetron is also recommended for POV prophylaxis, but only in children aged 2 yr and older. The optimal dose of dolasetron for POV prophylaxis is 350  $\mu$ g/kg (20,141,142,147).

Granisetron at a dose of 40  $\mu$ g/kg and tropisetron at a dose of 0.1 mg/kg have significantly reduced the incidence of POV in children (71,84). However, the data available about use of these 5-HT<sub>3</sub> antagonists in the pediatric population are slim. Because the 5-HT<sub>3</sub> antagonists as a group have greater efficacy for the prevention of vomiting than nausea, they are the drugs of first choice for prophylaxis in children.

Studies of PONV in children have been limited to the measurement of vomiting, as the reliable, effective evaluation of nausea in nonverbal children is difficult. This methodological limitation may explain some of the reported differences in efficacy of interventions in children and adults. Meta-analyses and single studies have shown that the 5-HT<sub>3</sub> antagonists are superior to droperidol and metoclopramide for the prophylaxis of POV in children. Therefore, the panel recommends the use of 5-HT<sub>3</sub> antagonists as the first choice for prophylaxis of POV in children. However, no pediatric study has demonstrated superior efficacy of any one 5-HT<sub>3</sub> antagonist over another for the prophylaxis of POV.

Dexamethasone has been used in children at a dose of 150  $\mu$ g/kg, with a NNT to prevent early and late

vomiting of about four (55,138,139). A systematic review of dimenhydrinate demonstrates an antiemetic efficacy in children at a dose of 0.5 mg/kg (58). When given at a dose of 70  $\mu$ g/kg, perphenazine demonstrated antiemetic efficacy in children, although only the oral formulation can be used as the IV formulation is no longer available in the United States (143,144). Droperidol can also be used for the prophylaxis of POV and is administered in a dose range of 50–75  $\mu$ g/kg. Although these doses correspond to the officially tested doses, the panel considered them too high in a child. If we assume that the pediatric doses on a per kg body weight basis may be extrapolated from adult doses (i.e., 0.625-1.25 mg), the dose range in children should correspond to  $10-15 \,\mu g/kg$ . The NNT for prevention of early vomiting is approximately 5 and is between 4 and 5 for prevention of late vomiting (64). Due to the potential increased risk for extrapyramidal symptoms and high levels of sedation found with droperidol, the panel recommended that this drug be reserved for pediatric patients who have failed all other therapies and are being admitted to the hospital.

Numerous, small randomized trials have compared the efficacy of combination therapy with monotherapy for POV prophylaxis. Most have found combination therapy more effective (132–135). Many of the studies that did not find combination therapy superior to monotherapy were under-powered to adequately show a difference between treatment groups (148-150). Combinations that showed efficacy for reducing POV are shown in Table 4. It has been suggested that, with combination therapy in children, dexamethasone doses should not exceed 150  $\mu$ g/kg and droperidol doses should not exceed 50  $\mu$ g/kg (96). (See comments above regarding droperidol dosing.) When used in combination with another drug, ondansetron doses should not exceed 50  $\mu$ g/kg. Combinations with metoclopramide proved no better outcomes than monotherapy alone (151,152).

# Guideline 6. Provide Antiemetic Treatment to Patients with PONV Who Did Not Receive Prophylaxis or in Whom Prophylaxis Failed

A treatment algorithm is presented in Figure 3.

#### Discussion

When PONV occurs postoperatively, treatment should be administered with an antiemetic from a pharmacologic class that is different from the prophylactic drug initially given, or, if no prophylaxis was given, the recommended treatment is a low-dose 5-HT<sub>3</sub> antagonist (85,153). The 5-HT<sub>3</sub> antagonists are the only drugs that have been adequately studied for the treatment of existing PONV (85,154). The doses of 5-HT<sub>3</sub> antagonists used for treatment are smaller than those used for prophylaxis: ondansetron 1.0 mg; do-lasetron 12.5 mg; granisetron 0.1 mg; and tropisetron 0.5 mg (NNT = 4–5) (85,76). Smaller doses of dolasetron have not been studied. Alternative treatments

for established PONV include dexamethasone, 2–4 mg IV, droperidol, 0.625 mg IV, or promethazine 6.25–12.5 mg IV (75,153,155). Propofol, 20 mg as needed, can be considered for rescue therapy in patients still in the PACU and has been found as effective as ondansetron (156–158). However, the antiemetic effect with low doses of propofol is probably brief (159).

One-third of patients who are treated with opioids for postoperative pain will have nausea or vomiting (87). In this group of patients, the addition of droperidol, 2.5 mg, to every 100 mg morphine in a PCA device was effective for reducing PONV (87). Ondansetron, 8 mg, also proved more effective than metoclopramide for controlling opioid-induced emesis and nausea in this population (160).

Repeating the medication given for PONV prophylaxis within the first 6 h after the patient has left the PACU confers no additional benefit (156). If more than 6 h has elapsed, it may be possible to achieve some effect with a second dose of a 5-HT<sub>3</sub> antagonist or butyrophenone (droperidol or haloperidol), but this has not been demonstrated in clinical trials and should only be attempted if triple therapy has been used for prophylaxis and if no alternatives are available for rescue that have not been used for prophylaxis. Readministration of dexamethasone or transdermal scopolamine is not recommended.

The attempt at rescue should be initiated when the patient complains of PONV and, at the same time, an evaluation should be performed to exclude an inciting medication or mechanical factor for nausea and/or vomiting. Contributing factors might include a morphine PCA, blood draining down the throat, or an abdominal obstruction.

# Postdischarge Nausea and Vomiting

After ambulatory surgery, approximately one-third of patients experience PONV, many of whom did not experience PONV prior to discharge (161,162). Such patients often do not have access to treatment for their postdischarge nausea and vomiting (PDNV). A systematic review of all studies assessing PDNV after outpatient surgery found that, on discharge, 17% of patients experience nausea (range, 0%-55%) and 8% have vomiting (range, 0%–16%) (163). Administration of prophylactic antiemetics may be warranted in patients at high risk for PDNV; however, many of the available antiemetics have a short half-life and may not be suitable for this purpose. A meta-analysis assessing prophylactic therapy for PDNV after ambulatory surgery found a NNT of approximately 5 with combination therapy versus a NNT of approximately 12-13 for ondansetron, 4 mg, or dexamethasone, 4-10 mg alone (161). Droperidol was ineffective at preventing PDNV at a dose <1 mg, and there was insufficient evidence to evaluate droperidol >1 mg. A systematic review of 58 articles demonstrated that use of propofol versus inhaled anesthesia also reduced the incidence of PDNV (P < 0.05) (164). Small randomized controlled trials have demonstrated efficacy in preventing PDNV with orally disintegrating ondansetron tablets, acupoint stimulation of P6, and transdermal scopolamine (78,165,166).

# CONCLUSION

These guidelines provide a comprehensive, evidence-based reference tool for the management of patients undergoing surgical procedures who may be at risk for PONV. Not all surgical patients will benefit from antiemetic prophylaxis; thus identification of patients who are at increased risk leads to the most effective use of therapy and the greatest cost-efficacy. Although antiemetic prophylaxis can not eliminate the risk for PONV, it can significantly reduce the incidence. When developing a management strategy for each individual patient, the choice should be based on patient preference, C/E, and level of PONV risk.

Among the interventions considered, a reduction in baseline risk factors and use of nonpharmacologic therapy are least likely to cause adverse events. PONV prophylaxis should be considered for patients at moderate to high risk for PONV. Depending upon the level of risk, prophylaxis should be initiated with monotherapy or combination therapy using interventions that reduce baseline risk, nonpharmacologic approaches, and antiemetics. Antiemetic combinations are recommended for patients at high risk for PONV. All prophylaxis in children at moderate or high risk for POV should include combination therapy using a 5-HT<sub>3</sub> antagonist and a second drug. Because the effects of interventions from different drug classes are additive, combining interventions has an additive effect in risk reduction.

When rescue therapy is required, the antiemetic should be chosen from a different therapeutic class than the drugs used for prophylaxis. If PONV occurs within 6 h postoperatively, patients should not receive a repeat dose of the prophylactic antiemetic. An emetic episode more than 6 h postoperatively can be treated with any of the drugs used for prophylaxis except dexamethasone and transdermal scopolamine.

# REFERENCES

- 1. National Center for Health Statistics. Number of ambulatory and inpatient procedures by procedure category and location: United States, 1996. Available at: http://www.cdc.gov/ nchs/about/major/hdasd/combtab.htm. Accessed: May 3, 2006
- Tramèr MR. A rational approach to the control of postoperative nausea and vomiting: evidence from systemic reviews. Part I. Efficacy and harm of antiemetic interventions, and methodological issues. Acta Anaesthesiol Scand 2001;45:4–13
- 3. Apfel CC, Laara E, Koivuranta M, Greim CA, Roewer N. A simplified risk score for predicting postoperative nausea and vomiting. Anesthesiology 1999;91:693–700
- Apfel CC, Korttila K, Abdalla M, Kerger H, Turan A, Vedder I, Zemak C, Danner K, Jokela R, Pocock SJ, Trenkler S, Kredel M, Biedler A, Sessler DI, Roewer N; IMPACT Investigators. A factorial trial of six interventions for the prevention of postoperative nausea and vomiting. N Engl J Med 2004;350:2441–51

- 5. Tramer MR. Strategies for postoperative nausea and vomiting. Best Pract Res Clin Anaesthesiol 2004;18:693–701
- Gold BS, Kitz DS, Lecky JH, Neuhaus JM. Unanticipated admission to the hospital following ambulatory surgery. JAMA 1989;262:3008–10
- Fortier J, Chung F, Su J. Unanticipated admission after ambulatory surgery—a prospective study. Can J Anaesth 1998;45: 612–9
- Gan TJ, Meyer T, Apfel CC, Chung F, Davis PJ, Eubanks S, Kovac A, Philip BK, Sessler DI, Temo J, Tramer MR, Watcha M. Department of Anesthesiology, Duke University Medical Center. Consensus guidelines for managing postoperative nausea and vomiting. Anesth Analg 2003;97:62–71
- Cohen MM, Duncan PG, DeBoer DP, Tweed WA. The postoperative interview: assessing risk factors for nausea and vomiting. Anesth Analg 1994;78:7–16
- Koivuranta M, Laara E. Snare L, Alahuhta S. A survey of postoperative nausea and vomiting. Anaesthesia 1997;52:443–9
- 11. Sinclair DR, Chung F, Mezei G. Can postoperative nausea and vomiting be predicted? Anesthesiology 1999;91:109–18
- Stadler M, Bardiau F, Seidel L, Albert A, Boogaerts JG. Difference in risk factors for postoperative nausea and vomiting. Anesthesiology 2003;98:46–52
- Roberts GW, Bekker TB, Carlsen HH, Moffatt CH, Slattery PJ, McClure AF. Postoperative nausea and vomiting are strongly influenced by postoperative opioid use in a dose-related manner. Anesth Analg 2005;101:1343–8
- Choi DH, Ko JS, Ahn HJ. A Korean predictive model for postoperative nausea and vomiting. J Korean Med Sci 2005;20: 811–5
- Apfel CC, Kranke P, Katz MH, Goepfert C, Papenfuss T, Rauch S, Heineck R, Greim CA, Roewer N. Volatile anaesthetics may be the main cause of early but not delayed postoperative vomiting: a randomized controlled trial of factorial design. Br J Anaesth 2002;88:659–68
- Khalil SN, Farag A, Hanna E, Govindaraj R, Chuang AZ. Regional analgesia combined with avoidance of narcotics may reduce the incidence of postoperative vomiting in children. Middle East J Anesthesiol 2005;18:123–32
- Møiniche S, Rømsing J, Dahl JB, Tramèr MR. Non-steroidal anti-inflammatory drugs and the risk of operative site bleeding after tonsillectomy—a quantitative systematic review. Anesth Analg 2003;96:68–77
- Polati E, Verlato G, Finco G, Mosaner W, Grosso S, Gottin L, Pinaroli AM, Ischia S. Ondansetron verus metoclopramide in the treatment of postoperative nausea and vomiting. Anesth Analg 1997;85:395–9
- Tramèr MR, Fuchs-Buder T. Omitting antagonism of neuromuscular blockade: effect on postoperative nausea and vomiting and risk of residual paralysis. A systematic review. Br J Anaesth 1999;82:379–86
- Sukhani R, Pappas AL, Lurie J, Hotaling AJ, Park A, Fluder E. Ondansetron and dolasetron provide equivalent postoperative vomiting control after ambulatory tonsillectomy in dexamethasonepretreated children. Anesth Analg 2002;95:1230–5
- Palazzo M, Evans R. Logistic regression analysis of fixed patient factors for postoperative sickness: a model for risk assessment. Br J Anaesth 1993;70:135–40
- Apfel CC, Greim CA, Haubitz I, Goepfert C, Usadel J, Sefrin P, Roewer N. A risk score to predict the probability of postoperative vomiting in adults. Acta Anaesthesiol Scand 1998; 42:495–501
- Apfel CC, Greim CA, Haubitz I, Grundt D, Goepfert C, Sefrin P, Roewer N. The discriminating power of a risk score for postoperative vomiting in adults undergoing various types of surgery. Acta Anaesthesiol Scand 1998;42:502–9
- Eberhart LH, Hogel J, Seeling W, Staack AM, Geldner G, Georgieff M. Evaluation of three risk scores to predict postoperative nausea and vomiting. Acta Anaesthesiol Scand 2000;44: 480–8
- 25. Apfel CC, Kranke P, Greim CA, Roewer N. What can be expected from risk scores for predicting postoperative nausea and vomiting? Br J Anaesth 2001;86:822–7
- 26. Junger A, Hartmann B, Benson M, Schindler E, Dietrich G, Jost A, Beye-Basse A, Hempelmann G. The use of an anesthesia information management system for prediction of antiemetic rescue treatment at the postanesthesia care unit. Anesth Analg 2001;92:1203–9

- 27. Pierre S, Benais H, Pouymayou J. Apfel's simplified score may favourably predict the risk of postoperative nausea and vomiting. Can J Anaesth 2002;49:237–42
- Apfel CC, Kranke P, Eberhart LH, Roos A, Roewer N. Comparison of predictive models for postoperative nausea and vomiting. Br J Anaesth 2002;88:234–40
- Apfel CC, Roewer N. Risk assessment of postoperative nausea and vomiting. Int Anesthesiol Clin 2003;41:13–32
- Apfel CC, Kranke P, Eberhart LH. Comparison of surgical site and patient's history with a simplified risk score for the prediction of postoperative nausea and vomiting. Anaesthesia 2004;59:1078–82
- 31. Pierre S, Como G, Benais H, Apfel CC. A risk score-dependent antiemetic approach effectively reduces postoperative nausea and vomiting—a continuous quality improvement initiative. Can J Anaesth 2004;51:320–5
- 32. Van den Bosch JE, Moons KG, Bonsel GJ, Kalkman CJ. Does measurement of preoperative anxiety have added value for predicting postoperative nausea and vomiting? Anesth Analg 2005;100:1525–32
- Hovorka J, Korttila K, Erkola O. Gastric aspriation at the end of anaesthesia does not decrease postoperative nausea and vomiting. Anaesth Intensive Care 1990;18:58–61
- 34. Kranke P, Apfel CC, Papenfuss T, Rauch S, Lobmann U, Rubsam B, Greim CA, Roewer N. An increased body mass index is no risk factor for postoperative nausea and vomiting. A systematic review and results of original data. Acta Anaesthesiol Scand 2001;45:160–6
- 35. Cheng CR, Sessler DI, Apfel CC. Does neostigmine administration produce a clinically important increase in postoperative nausea and vomiting? Anesth Analg 2005;101:1349–55
- 36. Rowley MP, Brown TCK. Postoperative vomiting in children. Anaesth Intensive Care 1982;10:309–13
- Sossai R, Jöhr M, Kistler W, Gerber H, Schärli AF. Postoperative vomiting in children. A persisting unsolved problem. Eur J Pediatr Surg 1993;3:206–8
- Rose JB, Watcha MF. Postoperative nausea and vomiting in paediatric patients. Br J Anaesth 1999;83:104–17
- Eberhart LH, Geldner G, Kranke P, Morin AM, Schauffelen A, Treiber H, Wulf H. The development and validation of a risk score to predict the probability of postoperative vomiting in pediatric patients. Anesth Analg 2004;99:1630–7
- Tramer MR, Walder B. Number needed to treat (or harm). World J Surg 2005;29:576–81
- 41. Tramèr M, Moore A, McQuay H. Propofol anaesthesia and postoperative nausea and vomiting: quantitative systematic review of randomized controlled studies. Br J Anaesth 1997;78: 247–55
- 42. Gan TJ, Glass PSA, Howell ST, Canada AT, Grant AP, Ginsberg B. Determination of plasma concentrations of propofol associated with 50% reduction in postoperative nausea. Anesthesiology 1997;87:779–84
- 43. Tramèr M, Moore A, McQuay H. Meta-analytic comparison of prophylactic antiemetic efficacy for postoperative nausea and vomiting: propofol anaesthesia vs. omitting nitrous oxide vs. total i.v. anaesthesia with propofol. Br J Anaesth 1997;78:256–9
- 44. Tramèr M, Moore A, McQuay H. Omitting nitrous oxide in general anaesthesia: meta-analysis of intraoperative awareness and postoperative emesis in randomized controlled trials. Br J Anaesth 1996;76:186–93
- 45. Ho KM, Ismail H, Lee KC, Branch R. Use of intrathecal neostigmine as an adjunct to other spinal medications in perioperative and peripartum analgesia: a meta analysis. Anaesth Intensive Care 2005;33:41–53
- 46. Scuderi PE, James RL, Harris L, Mims GR. Multimodal antiemetic management prevents early postoperative vomiting after outpatient laparoscopy. Anesth Analg 2000;91:1408–14
- 47. Visser K, Hassink EA, Bonsel GJ, Moen J, Kalkman CJ. Randomized controlled trial of total intravenous anesthesia with propofol versus inhalational anesthesia with isoflurane-nitrous oxide: postoperative nausea and vomiting and economic analysis. Anesthesiology 2001;95:616–26
- Sukhani R, Vazquez J, Pappas AL, Frey K, Aasen M, Slogoff S. Recovery after propofol with and without intraoperative fentanyl in patients undergoing ambulatory gynecologic laparoscopy. Anesth Analg 1996;83:975–81

- 49. Elia N, Lysakowski C, Tramer MR. Does multimogal analgesia with acetaminophen, nonsteroidal antiinflammatory drugs, or selective cyclooxygenase-2 inhibitors and patient-controlled analgesia morphine offer advantages over morphine alone? Meta-analyses of randomized trials. Anesthesiology 2005;103: 1296–304
- Marret E, Kurdi O, Zufferey P, Bonnet F. Effects of nonsteroidal antiinflammatory drugs on patient-controlled analgesia morphine side effects: meta-analysis of randomized controlled trials. Anesthesiology 2005;102:1249–60
- 51. Gan TJ, Joshi GP, Zhao SZ, Hanna DB, Cheung RY, Chen C. Presurgical intravenous parecoxib sodium and follow-up oral valdecoxib for pain management after laparoscopic cholecystectomy surgery reduces opioid requirements and opioidrelated adverse effects. Acta Anaesthesiologica Scandinavica 2004;48:1194–207
- 52. Elia N, Tramer MR. Ketamine and postoperative pain—a quantitative systematic review of randomized trials. Pain 2005;113:61–70
- 53. Orhan-Sungur M, Sessler DI, Kranke P, Apfel CC. Supplemental oxygen does not reduce postoperative nausea and vomiting: a systematic review of randomized controlled trials. Anesthesiology 2005;103:A626
- 54. Kranke P, Morin A, Apfel C, Schwemmer U, Roewer N, Eberhart L. A qualitative systematic review on supplemental perioperative oxygen to reduce the incidence of postoperative nausea and vomiting. Eur J Anaesthesiol 2005;22(suppl 34):4, A-14
- 55. Henzi I, Walder B, Tramer MR. Dexamethasone for the prevention of postoperative nausea and vomiting: a quantitative systematic review. Anesth Analg 2000;90:186–94
- 56. Wang JJ, Ho ST, Lee SC, Liu YC, Ho CM. The use of dexamethasone for preventing postoperative nausea and vomiting in females undergoing thyroidectomy: a dose-ranging study. Anesth Analg 2000;91:1404–7
- 57. Wang JJ, Ho ST, Tzeng JI, Tang CS. The effect of timing of dexamethasone administration on its efficacy as a prophylactic antiemetic for postoperative nausea and vomiting. Anesth Analg 2000;91:136–9
- Kranke P, Morin AM, Roewer N, Eberhart LH. Dimenhydrinate for prophylaxis of postoperative nausea and vomiting: a meta-analysis of randomized controlled trials. Acta Anaesthesiol Scand 2002;46:238–44
- 59. Eberhart LH, Seeling W, Hartschuh T, Morin AM, Georgieff M. Droperidol and dimenhydrinate alone or in combination for the prevention of post-operative nausea and vomiting after nasal surgery in male patients. Eur J Anesthesiol 1999;16:790–5
- 60. Kothari ŠN, Boyd WC, Bottcher ML, Lambert PJ. Antiemetic efficacy of prophylactic dimenhydrinate (Dramamine) vs ondansetron (Zofran): a randomized, prospective trial in patients undergoing laparoscopic cholecystectomy. Surg Endosc 2000;14:926–9
- Graczyk SG, McKenzie R, Kallar S, Hickok CB, Melson T, Morrill B, Hahne WF, Brown RA. Intravenous dolasetron for the prevention of postoperative nausea and vomiting after outpatient laparoscopic gynecologic surgery. Anesth Analg 1997;84:325–30
- 62. Domino KB, Anderson EA, Polissar NL, Posner KL. Comparative efficacy and safety of ondansetron, droperidol, and metoclopramide for preventing postoperative nausea and vomiting: a meta-analysis. Anesth Analg 1999;88:1370–9
- 63. Fortney JT, Gan TJ, Graczyk S, Wetchler B, Melson T, Khalil S, McKenzie R, Parrillo S, Glass PS, Moote C, Wermeling D, Parasuraman TV, Duncan B, Creed MR. A comparison of the efficacy, safety, and patient satisfaction of ondansetron versus droperidol as antiemetics for elective outpatient surgical procedures. S3A-409 and S3A-410 Study Groups. Anesth Analg 1998;86:731–8
- 64. Henzi I, Sonderegger J, Tramèr MR. Efficacy, dose response, and adverse effects of droperidol for prevention of postoperative nausea and vomiting. Can J Anaesth 2000;47:537–51
- 65. Rothenberg DM, Parnass SM, Litwack K, McCarthy RJ, Newman LM. Efficacy of ephedrine in the prevention of postoperative nausea and vomiting. Anesth Analg 1991;72: 58–61
- 66. Hagemann E, Halvorsen A, Holgersen O, Tviet T, Raeder JC. Intramuscular ephedrine reduces emesis during the first three hours after abdominal hysterectomy. Acta Anaesthesiol Scand 2000;44:107–11

- 67. Sun R, Klein KW, White PF. The effect of timing of ondansetron administration in outpatients undergoing otolaryngologic surgery. Anesth Analg 1997;84:331–6
- Wilson AJ, Diemunsch P, Lindeque BG, Scheinin H, Helbo-Hansen HS, Kroeks MV, Kong KL. Single-dose i.v. granisetron in the prevention of postoperative nausea and vomiting. Br J Anaesth 1996;76:515–8
- 69. Mikawa K, Takao Y, Nishina K, Shiga M, Maekawa N, Obara H. Optimal dose of granisetron for prophylaxis against post-operative emesis after gynecological surgery. Anesth Analg 1977;85:652–6
- D'Angelo R, Philip B, Gan TJ, Kovac A, Hantler C, Doblar D, Melson T, Minkowitz H, Dalby P, Coop A. A randomized, double-blind, close-ranging, pilot study of intravenous granisetron in the prevention of postoperative nausea and vomiting in patients abdominal hysterectomy. Eur J Anaesthesiol 2005; 22:774–9
- Cieslak GD, Watcha MF, Phillips MB, Pennant JH. The doseresponse relation and cost-effectiveness of granisetron for the prophylaxis of pediatric postoperative emesis. Anesthesiology 1996;85:1076–85
- Buttner M, Walder B, von Elm E, Tramer MR. Is low-dose haloperidol a useful antiemetic?: a meta-analysis of published and unpublished randomized trials. Anesthesiology 2004; 101:1454–63
- 73. Chen JJ, Frame DG, White TJ. Efficacy of ondansetron and prochlorperazine for the prevention of postoperative nausea and vomiting after total hip replacement or total knee replacement procedures: a randomized, double-blind, comparative trial. Arch Intern Med 1998;158:2124–8
- Khalil S, Philbrook L, Rabb M, Wells L, Aves T, Villanueva G, Amhan M, Chuang AZ, Lemak NA. Ondansetron/promethazine combination or promethazine alone reduces nausea and vomiting after middle ear surgery. J Clin Anesth 1999;11:596–600
- 75. Chia YY, Lo Y, Liu K, Tan PH, Chung NC, Ko NH. The effect of promethazine on postoperative pain: a comparison of preoperative, postoperative, and placebo administration in patients following total abdominal hysterectomy. Acta Anaesthesiol Scand 2004;48:625–30
- Tramèr M, Moore RA, Reynolds DJM, McQuay HJ. A quantitative systemic review of ondansetron in treatment of established postoperative nausea and vomiting. BMJ 1997;314: 1088–92
- 77. Kranke P, Morin AM, Roewer N, Wulf H, Eberhart LH. The efficacy and safety of transdermal scopolamine for the prevention of postoperative nausea and vomiting: a quantitative systematic review. Anesth Analg 2002;95:133–43
- Bailey PL, Streisand JB, Pace NL, Bubbers SJ, East KA, Mulder S, Stanley TH. Transdermal scopolamine reduces nausea and vomiting after outpatient laparoscopy. Anesthesiology 1990;72: 977–80
- 79. DiBruijn KM. Tropisetron. Drugs 1992;43(suppl 3):11-22
- Chen X, Tang J, White PF, Wender RH, Quon R, Sloninsky A, Naruse R, Kariger R, Webb T, Norel E. The effect of timing of dolasetron administration on its efficacy as a prophylactic antiemetic in the ambulatory setting. Anesth Analg 2001;93: 906–11
- Tramèr MR, Reynolds DJM, Moore RA, McQuay HJ. Efficacy, dose-response, and safety of ondansetron in prevention of postoperative nausea and vomiting: a qualitative systematic review of randomized placebo-controlled trials. Anesthesiology 1997;87:1277–89
- Kranke P, Eberhart LH, Morin M, Roewer N. Dolasetron in the prevention of postoperative nausea and vomiting: a metaanalysis of randomized controlled trials. Anästhesiologie Intensivmedizin 2002;43:413–27
- 83. Kranke P, Apfel CC, Eberhart LH, Georgieff M, Roewer N. The influence of a dominating centre on a quantitative systematic review of granisetron for preventing postoperative nausea and vomiting. Acta Anaesthesiol Scand 2001;45:659–70
- Kranke P, Eberhart LH, Apfel CC, Broscheit J, Geldner G, Roewer N. Tropisetron for prevention of postoperative nausea and vomiting: a quantitative systematic review. Anaesthesist 2002;51:805–14
- 85. Kazemi-Kjellberg F, Henzi I, Tramèr MR. Treatment of established postoperative nausea and vomiting: a quantitative systemic review. BMC Anesthesiol 2001;1:2. Available at http:// www.biomedcentral.com/1471-2253/1/2

- Tramèr MR, Walder B. Efficacy and adverse effects of prophylactic antiemetics during PCA therapy: a quantitative systematic review. Anesth Analg 1999;88:1354–61
- Culebras X, Corpataux JB, Gaggero G, Tramer MR. The antiemetic efficacy of droperidol added to morphine patientcontrolled analgesia: a randomized, controlled multicenter dose-finding study. Anesth Analg 2003;97:816–21
- Gan TJ. Postoperative nausea and vomiting—can it be eliminated? JAMA 2002;287:1233–6
- White PF, Song D, Abrao J, Klein KW, Navarette B. Effect of low-dose droperidol on the QT interval during and after general anesthesia: a placebo-controlled study. Anesthesiology 2005;102:1101–5
- Charbit B, Albaladejo P, Funck-Brentano C, Legrand M, Samain E, Marty J. Prolongation of QTc interval after postoperative nausea and vomiting treatment by droperidol or ondansetron. Anesthesiology 2005;102:1081–2
- Smith JC, Wright EL. Haloperidol: an alternative butyrophenone for nausea and vomiting prophylaxis in anesthesia. AANA J 2005;73:273–5
- Semple P, Madej TH, Wheatley RG, Jackson IJ, Stevens J. Transdermal hyoscine with patient-controlled analgesia. Anesthesia 1992;47:399–401
- Harris SN, Sevarino FB, Sinatra RS, Preble L, O'Connor TZ, Silverman DG. Nausea prophylaxis using transdermal scopolamine in the setting of patient-controlled analgesia. Obstet Gynecol 1991;78:673–7
- 94. Habib AS, Gan TJ. Combination therapy for postoperative nausea and vomiting–a more effective prophylaxis? Ambul Surg 2001;9:59–71
- 95. Eberhart LH, Morin AM, Bothner U, Georgieff M. Droperidol and 5-HT3-receptor antagonists, alone or in combination, for prophylaxis of postoperative nausea and vomiting. A metaanalysis of randomised controlled trials. Acta Anaesthesiol Scand 2000;44:1252–7
- 96. Tramèr MR. A rational approach to the control of postoperative nausea and vomiting: evidence from systemic reviews. Part II. Recommendations for prevention and treatment and research agenda. Acta Anaesthesiol Scand 2001;45:14–9
- 97. Gan TJ, Coop A, Philip BK. A randomized, double-blind study of granisetron plus dexamethasone versus ondansetron plus dexamethasone to prevent postoperative nausea and vomiting in patients undergoing abdominal hysterectomy. Anesth Analg 2005;101:1323–9
- Henzi J, Walder B, Tramèr MR. Metoclopramide in the prevention of postoperative nausea and vomiting: a quantitative systematic review of randomized placebo-controlled studies. Br J Anaesth 1999;83:761–71
- 99. Ernst E, Pittler MH. Efficacy of ginger for nausea and vomiting: a systematic review of randomized clinical trials. Br J Anaesth 2000;84:367–71
- 100. Morin AM, Betz O, Kranke P, Geldner G, Wulf H, Eberhart LH. Is ginger a relevant antiemetic for postoperative nausea and vomiting? Anasthesiol Intensivmed Notfallmed Schmerzther 2004;39:281–5
- Tramèr MR, Carroll D, Campbell FA, Reynolds DJ, Moore RA, McQuay HJ. Cannabinoids for control of chemotherapyinduced nausea and vomiting: quantitative systemic review. BMJ 2001;323:16–21
- 102. Lewis IH, Campbell DN, Barrowcliffe MP. Effect of nabilone on nausea and vomiting after total abdominal hysterectomy. Br J Anaesth 1994;73:244–6
- 103. Lee A, Done ML. The use of nonpharmacologic techniques to prevent postoperative nausea and vomiting: a meta-analysis. Anesth Analg 1999;88:1362–9
- 104. Lee A, Done ML. Stimulation of the wrist acupuncture point P6 for preventing postoperative nausea and vomiting. Cochrane Database Syst Rev 2004;(3):CD003281
- 105. Gan TJ, Jiao KR, Zenn M, Georgiade G. A randomized controlled comparison of electro-acupoint stimulation or ondansetron versus placebo for the prevention of postoperative nausea and vomiting. Anesth Analg 2004;99:1070–5
- 106. Boehler M, Mitterschiffthaler G, Schlager A. Korean hand acupressure reduces postoperative nausea and vomiting after gynecological laparoscopic surgery. Anesth Analg 2002;94: 872–5

- 107. Kim KS, Koo MS, Jeon JW, Park HS, Seung IS. Capsicum plaster at the korean hand acupuncture point reduces postoperative nausea and vomiting after abdominal hysterectomy. Anesth Analg 2002;95:1103–7
- Drummond M, Brandt A, Luce B. Roveira J. Standardising methodologies for economic evaluation in health care. Practice, problems and potential. Int J Tech Assess Health Care 1993;9:26–36
- Drummond MF, Jefferson D. Guidelines for authors and peer reviewers of economic submissions to the BMJ. BMJ 1996;313: 275–283
- Siegel JE, Weinstein MC, Russell LB, Gold MR. Recommendations for reporting cost-effectiveness analyses. Panel on Cost-Effectiveness in Health and Medicine. JAMA 1996;276:37–5
- 111. Weinstein MC, Siegel JE, Gold MR, Kamlet MS, Russell LB. Recommendations of the Panel on Cost-effectiveness in Health and Medicine. JAMA 1996;276:1253–8
- 112. Gan T, Sloan F, Dear Gde L, El-Moalem HE, Lubarsky DA. How much are patients willing to pay to avoid postoperative nausea and vomiting? Anaesth Analg 2001:92;393–400
- 113. Diez L. Assessing the willingness of parents to pay for reducing postoperative emesis in children. Pharmacoeconomics 1998;13:689–95
- 114. Elliott RA, Payne K, Moore JK, Davies LM, Harper NJ, St. Leger AS, Moore EW, Thoms GM, Pollard BJ, HcHugh GA, Bennett J, Lawrence G, Kerr J. Which anaesthetic agents are cost-effective in day surgery? Literature review, national survey of practice and randomised controlled trial. Health Technol Assess 2002;6:1–264
- Carroll NV, Miederhoff PA, Cox FM, Hirsch JD. Costs incurred by outpatient surgical centers in managing postoperative nausea and vomiting. J Clin Anesth 1994;6:364–9
- Dexter F, Tinker JH. Analysis of strategies to decrease postanesthesia care unit costs: clinical investigation. Anesthesiology 1995;82:94–101
- 117. Hill RP, Lubarsky DA, Phillips-Bute B, Fortney JT, Creed MR, Glass PS, Gan TJ. Cost-effectiveness of prophylactic antiemetic therapy with ondansetron, droperidol, or placebo. Anesthesiology 2000;92:958–67
- Frighetto L, Loewen PS, Dolman J, Marra CA. Cost-effectiveness of prophylactic dolasetron or droperidol vs. rescue therapy in the prevention of PONV in ambulatory gynecologic surgery. Can J Anaesth 1999;46:536–43
- 119. Scuderi PE, James RL, Harris L, Mims GR. Antiemetic prophylaxis does not improve outcomes after outpatient surgery when compared to symptomatic treatment. Anesthesiology 1999;90:360–71
- 120. Watcha MF, Smith I. Cost-effectiveness analysis of antiemetic therapy for ambulatory surgery. J Clin Anesth 1994;6:370–7
- Tramer MR, Philips C, Reynolds DJM, McQuay HJ, Moore RA. Cost-effectiveness of odansetron for postoperative nausea and vomiting. Anaesthesia 1999;54:226–35
- 122. Mahadevia PJ, Coop AJ, Baran RW, Kunaprayoon D, Gan TJ. Which surgical patients should receive post-operative nausea and vomiting (PONV) prophylaxis with 5-HT<sub>3</sub> receptor antagonists (5HT3RA)?—a cost-effectiveness and decision analysis. Anesthesiology 2004;101:A48
- 123. Gan TJ, Ginsberg B, Glass PS, Fortney J, Jhaveri R, Perno R. Opioid-sparing effects of a low-dose infusion of naloxone in patientadministered morphine sulfate. Anesthesiology 1997;87:1075–81
- 124. Maxwell LG, Kaufmann SC, Bitzer S, Jackson EV Jr, McGready J, Kost-Byerly S, Kozlowski L, Rothman SK, Yaster M. The effects of a small-dose naloxone infusion on opioid-induced side effects and analgesia in children and adolescents treated with intravenous patient-controlled analgesia: a double-blind, prospective, randomized, controlled study. Anesth Analg 1005;100:953–8
- 125. Joshi GP, Duffy L, Chehade J, Wesevich J, Gajraj N, Johnson ER. Effects of prophylactic nalmefene on the incidence of morphine-related side effects in patients receiving intravenous patient-controlled analgesia. Anesthesiology 1999;90:1007–11
- Taguchi A, Sharma N, Saleem RM, Sessler DI, Carpenter RL, Sevedsadr M, Kurz A. Selective postoperative inhibition of gastrointestinal opioid receptors. N Engl J Med 2001;345:935–40
- 127. Gesztesi Z, Ścuderi PE, White PF, Wright W, Wender RH, D'Angelo R, Black LS, Dalby PL, MacLean D. Substance P (Neurokinin-1) antagonist prevents postoperative vomiting after abdominal hysterectomy procedures. Anesthesiology 2000;93:931–7

- 128. Diemunsch P, Schoeffler P, Bryssine B, Cheli-Muller LE, Lees J, McQuade BA, Spraggs CF. Antiemetic activity of the NK1 receptor antagonist GR205171 in the treatment of established postoperative nausea and vomiting after major gynaecological surgery. Br J Anaesth 1999;82:274–6
- 129. Gan TJ, Apfel C, Kovac A, Philip BK, Singla N, Minkowitz H, Habib AS, Knighton J, Carides AD, Zhang H, Horgan KJ, Evans JK, Lawson FC; Aprepitant-PONV Study Group. A randomized, double-blind comparison of the NK<sub>1</sub> antagonist, aprepitant versus ondansetron for the prevention of postoperative nausea and vomiting. Anesth Analg 2007;104:1082–9
- 130. Habib AS, El-Moalem HE, Gan TJ. The efficacy of the 5-HT3 receptor antagonists combined with droperidol for PONV prophylaxis is similar to their combination with dexamethasone. A meta-analysis of randomized controlled trials. Can J Anaesth 2004;51:311–9
- Eberhart LH, Morin AM, Georgieff M. Dexamethasone for prophylaxis of postoperative nausea and vomiting. A metaanalysis of randomized controlled studies. Anaesthesist 2000;49:713–20
- 132. Splinter WM. Prevention of vomiting after strabismus surgery in children: dexamethasone alone versus dexamethasone plus low-dose ondansetron. Paediatr Anaesth 2001;11:591–5
- 133. Splinter WM, Rhine EJ. Low-dose ondansetron with dexamethasone more effectively decreases vomiting after strabismus surgery in children than does high-dose ondansetron. Anesthesiology 1998;88:72–5
- 134. Shende Ď, Bharti N, Kathirvel S, Madan R. Combination of droperidol and ondansetron reduces PONV after pediatric strabismus surgery more than single drug therapy. Acta Anaesthesiol Scand 2001;45:756–60
- 135. Holt R, Rask P, Coulthard KP, Sinclair M, Roberts G, Van der Walt J, MacKenzie V, Rasmussen M. Tropisetron plus dexamethasone is more effective than tropisetron alone for the prevention of postoperative nausea and vomiting in children undergoing tonsillectomy. Paediatr Anaesth 2000;10:181–8
- Eberhart LH, Seeling W, Ulrich B, Morin AM, Georgieff M. Dimenhydrinate and metoclopramide alone or in combination for prophylaxis of PONV. Can J Anaesth 2000;47:780–5
- 137. Maddali MM, Mathew J, Fahr J, Zarroug AW. Postoperative nausea and vomiting in diagnostic gynaecological laparoscopic procedures: comparison of the efficacy of the combination of dexamethasone and metoclopramide with that of dexamethasone and ondansetron. J Postgrad Med 2003;49:302–6
- 138. Mathew PJ, Madan R, Subramaniam R, Bhatia A, Mala CG, Soodan A, Kaul HL. Efficacy of low-dose dexamethasone for preventing postoperative nausea and vomiting following strabismus repair in children. Anaesth Intensive Care 2004;32:372–6
- 139. Madan R, Bhatia A, Chakithandy S, Subramaniam R, Rammohan G, Deshpande S, Singh M, Kaul HL. Prophylactic dexamethasone for postoperative nausea and vomiting in pediatric strabismus surgery: a dose ranging and safety evaluation study. Anesth Analg 2005;100:1622–6
- 140. Vener DF, Carr AS, Sikich N, Bissonnette, B, Lerman J. Dimenhydrinate decreases vomiting after strabismus surgery in children. Anesth Analg 1996;82:728–31
- 141. Wagner D, Pandit U, Voepel-Lewis T, Weber M. Dolasetron for the prevention of postoperative vomiting in children undergoing strabismus surgery. Paedriatr Anaesth 2003;13:522–6
- 142. Olutoye O, Jantzen EC, Alexis R, Rajchert D, Schreiner MS, Watcha MF. A comparison of the costs and efficacy of ondansetron and dolasetron in the prophylaxis of postoperative vomiting in pediatric patients undergoing ambulatory surgery. Anesth Analg 2003;97:390–6
- 143. Splinter W, Roberts DJ. Prophylaxis for vomiting by children after tonsillectomy: dexamethasone versus perphenazine. Anesth Analg 1997;85:534–7
- 144. Splinter WM, Rhine EJ. Prophylaxis for vomiting by children after tonsillectomy: ondansetron compared with perphenazine. Br J Anaesth 1998;80:155–8
- Lerman J. Surgical and patient factors involved in postoperative nausea and vomiting. Br J Anaesth 1992;69(suppl 1):S24–S32
- 146. Khalil SN, Roth AG, Cohen IT, Simhi E, Ansermino JM, Bolos ME, Cote CJ, Hannallah RS, Davis PJ, Brooks PB, Russo MW, Anschuetz GC, Blackburn LM. A double-blind comparison of intravenous ondansetron and placebo for preventing postoperative emesis in 1- to 24-month-old pediatric patients after surgery under general anesthesia. Anesth Analg 2005;101:356–61

- 147. Anzemet<sup>®</sup> (dolasetron) [package insert]. Aventis Pharmaceuticals, February 2003
- 148. Bhardwaj N, Bala I, Kaur C, Chari P. Comparison of ondansetron with ondansetron plus dexamethasone for antiemetic prophylaxis in children undergoing strabismus surgery. J Pediatr Ophthalmol Strabismus 2004;41:100–4
- 149. Caron È, Bussieres JF, Lebel D, Mathews S, Milot J, Jacob JL, Moride Y, Lortie L. Ondansetron for the prevention and treatment of nausea and vomiting following pediatric strabismus surgery. Can J Ophthalmol 2003;38:214–22
- 150. Klockgether-Radke A, Neumann S, Neumann P, Braun U, Muhlendyck H. Ondansetron, droperidol and their combination for the prevention of post-operative vomiting in children. Eur J Anaesthesiol 1997;14:362–7
- 151. Kathirvel S, Shende D, Madan R. Comparison of anti-emetic effects of ondansetron, metoclopromide or a combination of both in children undergoing surgery for strabismus. Eur J Anaesthesiol 1999;16:761–5
- 152. Kymer PJ, Brown RE Jr, Lawhorn CD, Jones E, Pearce L. The effects of oral droperidol versus oral metoclopramide versus both oral droperidol and metoclopramide on postoperative vomiting when used as a premedicant for strabismus surgery. J Clin Anesth 1995;7:35–9
- 153. Habib AS, Gan TJ. The effectiveness of rescue antiemetics after failure of prophylaxis with ondansetron or droperidol: a preliminary report. J Clin Anesth 2005;17:62–5
- 154. Meyer TA, Roberson CR, Raab MH, Davis J, McLeskey CH. Dolastron versus ondansetron for the treatment of postoperative nausea and vomiting. Anesth Analg 2005;100:373–7
- 155. Habib AS, Breen TW, Chukwurah CN, Gan TJ. Dose response of promethazine for the treatment of postoperative nausea and vomiting. Anesthesiology 2004;101:A47
- 156. Kovac AL, O'Connor TA, Pearman MH, Kekoler LJ, Edmondson D, Baughman VL, Angel JJ, Campbell C, Jense HG, Mingus M, Shahvari MB, Creed MR. Efficacy of repeat intravenous dosing of ondansetron in controlling postoperative nausea and vomiting: a randomized, double-blind, placebo-controlled multicenter trial. J Clin Anesth 1999;11:453–9
- 157. Gan TJ, El-Molem H, Ray J, Glass PSA. Patient-controlled antiemesis. Anesthesiology 1999;90:1564–70
- 158. Unlugenc H, Guler T, Gunes Y, Isik G. Comparative study of the antiemetic efficacy of ondansetron, propofol and midazolam in the early postoperative period. Eur J Anaesthesiol 2004;21:60–5
- 159. Kreisler NS, Spiekermann BF, Ascari CM, Rhyne HA, Kloth RL, Sullivan LM, Durieux ME. Small-dose droperidol effectively reduces nausea in a general surgical adult patient population. Anesth Analg 2000;91:1256–61
- 160. Chung F, Lane R, Spraggs C, McQuade B, Jacka M, Luttropp HH, Alahuta S, Rocherieux S, Roy M, Duvaldestin P, Curtis P; Ondansetron OIE Post-Surgical Study Group. Ondansetron is more effective than metoclopramide for the treatment of opioid-induced emesis in post-surgical adult patients. Eur J Anaesthesiol 1999;16:669–77
- 161. Gupta A, Wu CL, Elkassabany N, Krug CE, Parker SD, Fleisher LA. Does the routine prophylactic use of antiemetics affect the incidence of postdischarge nausea and vomiting following ambulatory surgery? A systematic review of randomized controlled trials. Anesthesiology 2003;99:488–95
- 162. Carroll NV, Miederhoff P, Cox FM, Hirsch JD. Postoperative nausea and vomiting after discharge from outpatient surgery centers. Anesth Analg 1995;80:903–9
- 163. Wu CL, Berenholtz SM, Pronovost PJ, Fleisher LA. Systematic review and analysis of postdischarge symptoms after outpatient surgery. Anesthesiology 2002;96:994–1003
- 164. Gupta A, Stierer T, Zuckerman R, Sakima N, Parker SD, Fleisher LA. Comparison of recovery profile after ambulatory anesthesia with propofol, isoflurane, sevoflurane and desflurane: a systematic review. Anesth Analg 2004;98:632–41
- 165. Gan TJ, Franiak R, Reeves J. Ondansetron orally disintegrating tablet versus placebo for the prevention of postdischarge nausea and vomiting after ambulatory surgery. Anesth Analg 2002;94:1199–200
- 166. Zarate E, Mingus M, White PF, Chiu JW, Scuderi P, Loskota W, Daneshgari V. The use of transcutaneous acupoint electrical stimulation for preventing nausea and vomiting after laparoscopic surgery. Anesth Analg 2001;92:629–35